

# PHYSICAL CHEMISTRY 2012

<sup>11th</sup> International Conference on Fundamental and Applied Aspects of Physical Chemistry

Under the auspices of the University of Belgrade

Proceedings

The Conference is dedicated to Professor Ivan Draganić

> September 24-28, 2012 Belgrade, Serbia

## ISBN 978-86-82475-27-9 *Volume* 1 ISBN 978-86-82475-28-6 *Volume* II

Title: PHYSICAL CHEMISTRY 2012 (Proceedings)
Editors: S. Anić and Ž. Čupić
Published by: Society of Physical Chemists of Serbia, Studenski trg 12-16, 11158, Belgrade, Serbia
Publisher: Society of Physical Chemists of Serbia
For Publisher: S. Anić, President of Society of Physical Chemists of Serbia
Printed by: "Jovan" Priting and Publishing Company; 200 Copies;
Number of pages: 6+ 497; Format: B5; Printing finished in September 2012.

Text and Layout: "Jovan"

200- Coppy printing

## ORGANIZERS

### PHYSICAL CHEMISTRY 2012

11th International Conference on Fundamental and Applied Aspects of Physical Chemistry

> Under the auspices of the University of Belgrade

Organized by The Society of Physical Chemists of Serbia

## in co-operation with

Institute of Catalysis Bulgarian Academy of Sciences

Boreskov Institute of Catalysis of Siberian Branch of the Russian Academy of Sciences

Faculty of Physical Chemistry, University of Belgrade, Serbia

Institute of Chemistry Technology and Metallurgy, University of Belgrade, Serbia

Vinča Institute, University of Belgrade, Serbia

Institute of General and Physical Chemistry, Serbia

Faculty of Pharmacy, University of Belgrade, Serbia

### COMMITTEES

### **International Organizing Committee**

Chairman: S. Anić (Serbia) Vice-chairmans: M. Gabrovska (Bulgaria) V. A. Sadykov (Russia) B. Adnadjević (Serbia) Mambars: Z. Cherkezova Zheleva (Bulg

*Members*: Z. Cherkezova-Zheleva (Bulgaria), N. Cvjetićanin (Serbia), S. N. Blagojević (Serbia), M. Daković (Serbia), T. Grozdić (Serbia), Lj. Ignjatović (Serbia), D. Jovanović (Serbia), N. Jović-Jovičić (Serbia), M. Kuzmanović (Serbia), D. Marković (Serbia), N. Kovačević (Serbia), J. Marković-Dimitrić (Serbia), B. Milosavljević (USA), Š. Miljanić (Serbia), N. Miljević (Serbia), A. Milutinović-Nikolić (Serbia), M. Mojović (Serbia), Z. Mojović, (Serbia), N. Ostrovski (Serbia), I. Pašti (Serbia), C. Pona (Italy), B. Simonović (Serbia), D. Stanisavljev (Serbia), B. Šljukić (Serbia), N. Vukelić (Serbia), V. Vukojević (Sweden)

### **International Scientific Committee**

*Chairman*: Ž. Čupić (Serbia)

Vice-chairmans: V. N. Parmon (Russia)

S. Rakovsky (Bulgaria)

*Members*: A. Antić-Jovanović (Serbia), G. Bačić (Serbia), R. Cervellati (Italy), R. Compton (UK), V. Dondur (Serbia), Biljana Gaković (Serbia), V. Gaspar (Hungary), S. Gorodsky (Russia), V. Goussev (France), K. Hedrih (Serbia), Florou Heleny (Greece), M. Jeremić (Serbia), A. L. Kawczyński (Poland), Lj. Kolar-Anić (Serbia), V. Kuntić (Serbia), S. Mentus (Serbia), S. Milonjić (Serbia), Š. Miljanić (Serbia), Lj. Morozova-Roche (Sweden), P. Misaelides (Greece) M. Perić (Serbia), M. Plavšić (Serbia), V. Sadykov (Russia), G. Schmitz (Belgium), I. Schreiber (Czech), P. Sevcik (Slovakia), Natalia Skorodumova (Sweden), Dalimil Snita (Czech), N. Stepanov (Russia), D. Todorović (Serbia), M. Trtica (Serbia), V. Vasić (Serbia), D. Veselinović (Serbia), M. Zdujić (Serbia)

### **Local Executive Committee**

Chairman: B. Adnadjević

Vice-chairman: S. Blagojević

*Members*: A. Abu Rabi-Stanković, P. Banković, N. Begović, J. Dostanić, A. Đerić, A. Ignjatović, A. Ivanović, A. Jović, D. Lončarević, J. Krstić, J. Maksimović, M. Milenković, S. Maćešić, V. Marković, B. Nedić, M. Petković, A. Popović-Bjelić, N. Potkonjak, D. Ranković, M. Stević, I. Stojković, M. Žunić

# **Honorary Committee**

Nikola Hajdin,	President of Serbian Academy of Sciences and Arts
Branko Kovačević,	Rector of University of Belgrade
Radivoje Mitrović	Secretary of State for Education and Science
Vera Dondur	President of the Council for Scientific and Technological Development
Vladimir Bumbaširević	Dean of the Faculty of Medicine of University of Belgrade
Paula Putanov,	Member of Serbian Academy of Sciences and Arts
Momčilo Ristić,	Member of Serbian Academy of Sciences and Arts
Ankica Antić Jovanović,	Honorary President of Society of Physical Chemists of Serbia

# SYNTHESIS OF GUM ARABIC-NATAMYCIN CONJUGATE

J. R. Stefanović<sup>1</sup>, D. M. Jakovljević<sup>1</sup>, G. Đ. Gojgić-Cvijović<sup>1</sup>, M. M. Vrvić<sup>2</sup>

<sup>1</sup>IChTM - Department of Chemistry, University of Belgrade, Njegoševa 12, P.O. Box 473, 11000 Belgrade, Serbia (jovana stefanovic@chem.bg.ac.rs)

<sup>2</sup>Faculty of Chemistry, University of Belgrade, Studentski trg 12-16, P.O. Box 51, 11158 Belgrade, Serbia

### Abstract

In this work, natamycin, a polyene antibiotic belonging to the family of macrolides, was coupled to the periodate oxidized polysaccharide gum Arabic. Resulting conjugate was characterized by UV-Vis and FT-IR data.

### Introduction

Natamycin (pimaricin) is a polyene macrolide antibiotic produced during fermentation by *Streptomyces natalensis*. This antibiotic (Fig.1.) Has been used for many years in the food industry as well as in veterinary medicine, but insolubility in water limits its wider use. Gum Arabic is a water soluble, highly branched complex polysaccharide, comprised mostly of galactose, arabinose, rhamnose, and glucuronic acid. This polymer is used in many fields due to non-toxicity, water solubility, and biocompatibility. In order to increase solubility of natamycin, coupling of periodate oxidized polysaccharide gum Arabic and antibiotic was performed. Resulting conjugate was characterized by UV-Vis and FT-IR data. Obtained conjugate was soluble in water.

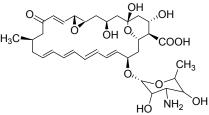


Figure 1. Structure of natamycin.

### Experimental

Oxidation of gum Arabic to polyaldehyde derivative was done with sodium periodate in aqueous solution at 20 °C. Excess periodate was removed from reaction mixture by dialysis and oxidized polymer was lyophilized. Aldehydo groups in polysaccharide were determined by titration with standardized iodine solution [1]. In these conditions, sample of 50% oxidized gum Arabic was obtained. Coupling reaction between oxidized gum Arabic and natamycin was done in borate buffer (pH 9,1) in the dark, with continuos stirring, at 40 °C, during 48 h. Resulting conjugate was purified by dialysis and lyophilized.

#### J-10-P

### **Results and discussion**

Synthesis of gum Arabic-natamycin conjugates was achieved by coupling reaction between aldehyde groups of oxidized polysaccharide and amine groups of antibiotic. Coupling reaction was monitored by UV-Vis (GBC Cintra 40 spectrophotometer) and IR (Nicolet 6700, in ATR mode) spectroscopy, by comparing spectra of oxidized polysaccharide and synthesized conjugate. UV spectra of native and oxidized gum Arabic do not have absorption in UV-Vis range (Fig.2a). After coupling reaction, spectrum of synthesized conjugate was significantly different (Fig.2b), with absorptions ( $\lambda$ max 294, 309, and 324 nm) slightly shifted in relation to natamycin [2]. Based on this, it can be concluded that aldehyde groups introduced in gum Arabic molecule are successfully coupled with antibiotic.

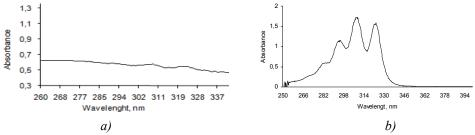


Figure 2. UV spectra of oxidized gum Arabic (a) and gum-arabic-natamicyn conjugate (b).

FT-IR data suggest the chemical bonding between oxidized gum Arabic and natamycin, too. FT-IR spectrum of oxidized glycan (Fig. 3a) showed a strong band in the 3000-3500 cm-1 region from OH stretching, band at 2800-3000 cm-1 correlated to CH2 stretching, stronger band at 1642 cm-1 and the weak band at about 1400 cm-1 corresponded to COO-asymmetric and COO-symmetric stretching, respectively. The characteristic bands of dialdehyde glycan at 1730 cm-1 and 880 cm-1 correlated to the aldehyde symmetric (C=O), and the hemiacetal, respectively [3]. FT-IR spectrum of the pure natamycin showed bands at 3277 cm-1 (-NH2 deformation), 1715 cm-1 (-C=O vibration), 1695 cm-1 (ester function), 1577 cm-1 (CH=CH stretch), 1266 cm-1 (C-O-C epoxy), 1142 cm-1 (=C-O-C= vibration). FT-IR spectrum of conjugate (Fig.3b) showed absorption bands characteristic for both, gum Arabic and antibiotic.

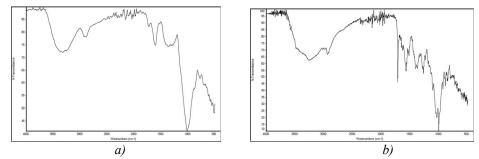


Figure 3. FT-IR spectra of oxidized gum Arabic (a) and gum Arabic-natamycin conjugates (b).

# <u>J-10-P</u>

### Conclusion

The synthesis of gum Arabic-natamycin conjugate was achieved by covalent coupling between oxidized polysaccharide and antibiotic. Conjugate was characterized by UV-Vis and FT-IR data. Significantly increasing the solubility in water of obtained product can be indication for potential new uses in various pharmacological applications.

Acknowledgement. This work was supported by the Ministry of Education and Science of the Republic of Serbia through Project III 43004.

### References

- [1] G. Dryhurst, Periodate Oxidation of Diol and Other Functional Groups, Pergamon Press, London, 1966, 116.
- [2] K.Dornberger, D. Voigt, W. Ihn, J. Vokoun, H. Thrum, Tetrahedron, 1976, 32, 3069-3073.
- [3] U. J. Kim, S. Kuga, M. Wada, T. Okano, T. Kondo, Biomacromolecules 2000, 1, 488-492.